QUICK START GUIDE



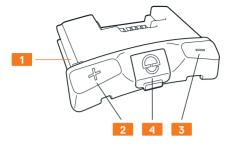


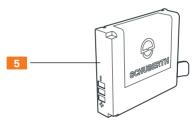


QUICK START GUIDE

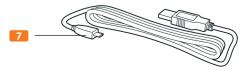
"Hello!" – the SCHUBERTH SC1 lets you stay connected with everything important to you: your friends on your motorbike and those waiting for you at home. The navigation system provides directions and keeps you entertained while travelling to your destination.

Have a great journey and stay connected!











Installation

SCHUBERTH C4

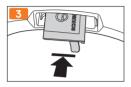


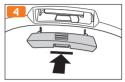








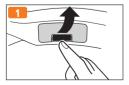


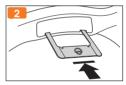


SCHUBERTH R2

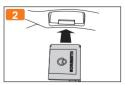


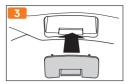




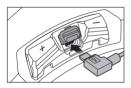








Charging



Button Operation

+	Tapping
+ +	Double Tapping
4 11 1sec	Press for 1sec

Basic Function

Power On

+ & - ቊ 1sec

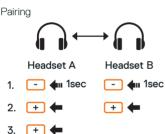
Power Off

+ & - 🗰 3sec

Volume Adjustment



Intercom



Start Group Intercom



- ቊ 1sec

End Group Intercom



Mobile Phone

Mobile phone pairing



2. 🕂 🗲 🗲

Answer mobile phone call



End mobile phone call



+ 🗰 2sec

Voice dial





Reject incoming call





Second Mobile Phone Pairing & GPS



2. + + + +

Music

Play & Pause Bluetooth music



Track forward

+ 🗰 2sec

FM Radio*

Radio On & Off





Seek station up



*: only SC1 ADVANCED Smartphone App



Notice

Attaching the product to the helmet is considered a modification to the helmet and may void your helmet's warranty or compromise your helmet's functionality. This may entail risks during an accident, so be fully aware of this fact before using the product. Should you not accept this fact, you may return the product for a full refund.

In some regions, it is prohibited by law to ride motorcycles while wearing headsets or earbuds. Therefore be certain you are aware of all relevant laws in the region where you are using the product and are sure that you comply with them.