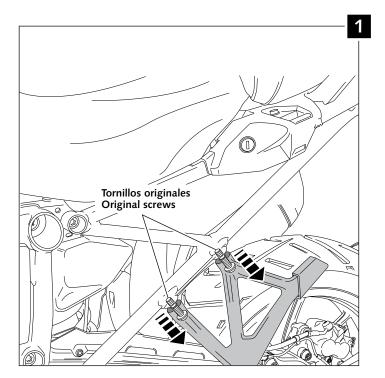


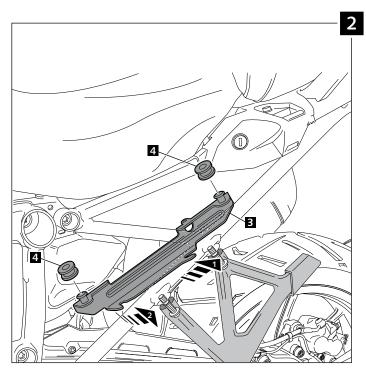
Ref.: 7518

MOUNTING INSTRUCTIONS

INFILL PANELS ADAPTABLE TO BMW R1200GS ADVENTURE LC

ID.	PART	DESCRIPTION	QTY.
1		Infill panels	1
2	and the second sec	Right metal support	1
3		Left metal support	1
4	Ø	Silemblock Ø inner 9,6 Ø outer 23x9	4
5	Ow	M5x16 ISO 7380 Allen screw - Head Ø9mm	2
6	Q)	M5 Silemblock	2
7		Self-adhesive black PROFILE PVC 1048 (supplied mounted)	4



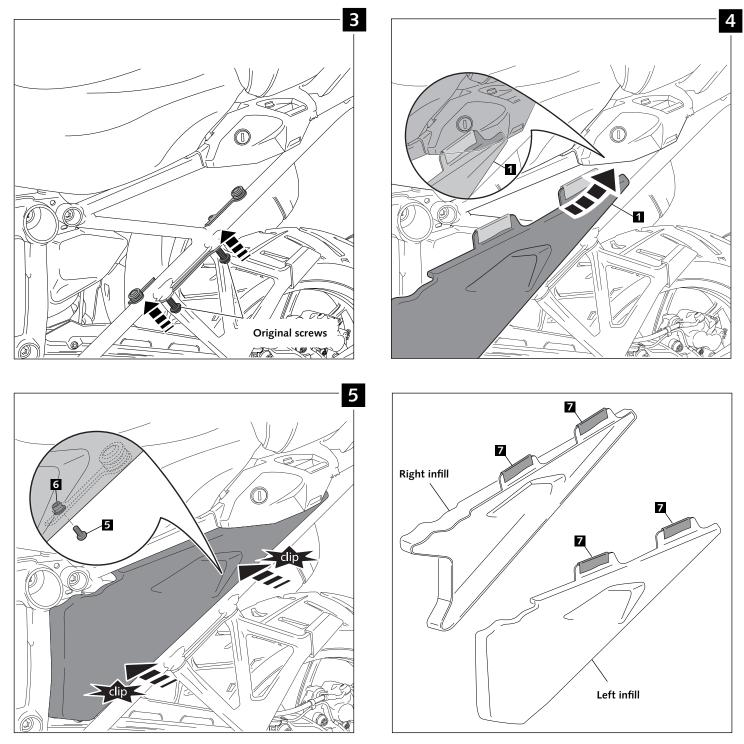




Ref.: 7518

MOUNTING INSTRUCTIONS

INFILL PANELS ADAPTABLE TO BMW R1200GS ADVENTURE LC



Looking for dependable motorcycle frame and body?

Rely on Puig for quality and long-lasting products.