

It would be convinient to re-tight the licence support screws, specially the ones that are fixed to the motorcycle, whenever you maintain the vehicle.

Thanks for your attention.

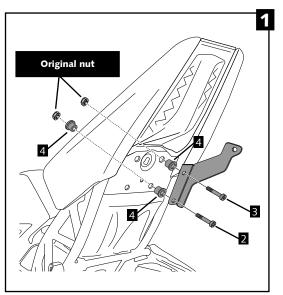
ID.	DESCRIPTION	QTY.
	Adjustable support	I
2	Black M6x25 DIN1001 screw	2
3	Black M6x20 DIN1001 screw	2
4	Metalic cilinder	4
5	Well nut	I
6	Plastic ziptides	4
7	License support light	I
8	Reflector	I
9	Support for reflector	I
10	M5x10 screw ISO7380	2
П	M5 nuts DIN6923	2

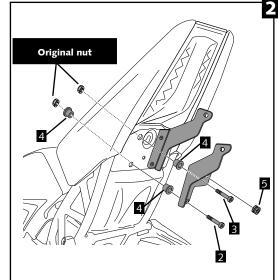
## MOUNTING INSTRUCTIONS

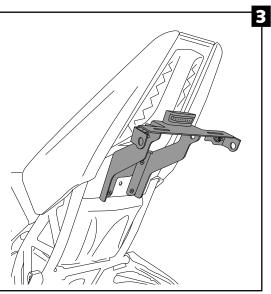
LICENSE SUPPORT FOR

## KTM RC125-390 14'-

Ref.: 7107N







Learn more about motorcycle license plate accessories we have.