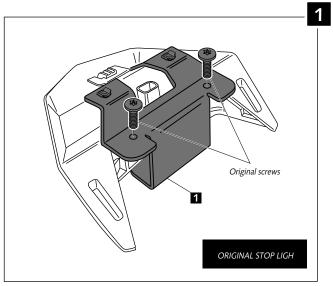
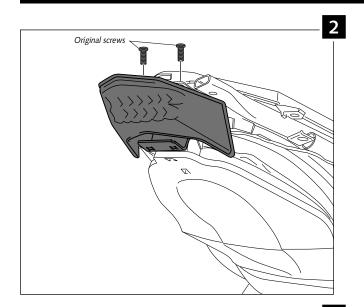


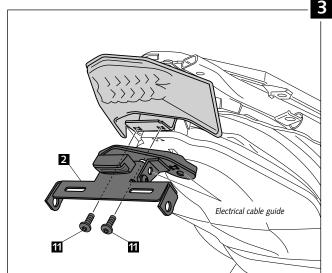
MOUNTING INSTRUCTIONS

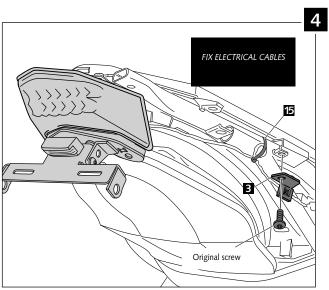
LICENSE SUPPORT ADAPTABLE TO **BMW C600 SPORT**

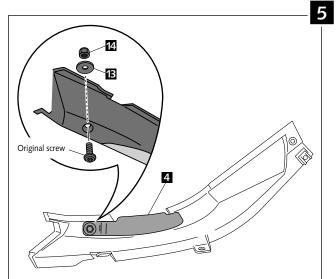
Ref.: 6061N

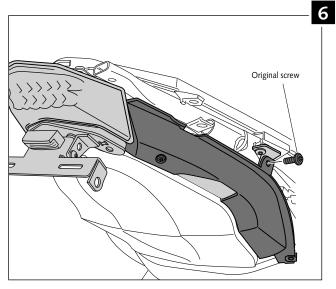










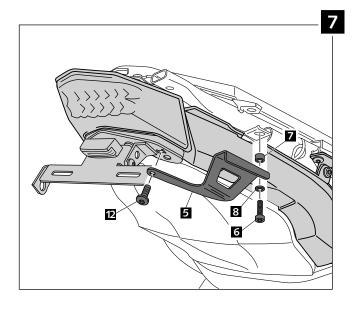


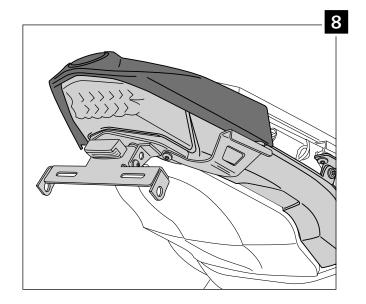


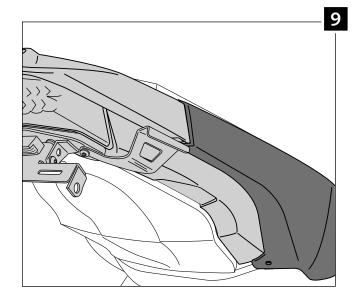
MOUNTING INSTRUCTIONS

LICENSE SUPPORT ADAPTABLE TO BMW C600 SPORT

Ref.: 6061N







| ID. | DESCRIPTION | QTY. |
|-----|-----------------------|------|
| 1 | Black support | 1 |
| 2 | Black support | 1 |
| 3 | Black support | 2 |
| 4 | Black support | 2 |
| 5 | Black support | 2 |
| 6 | M8x30 DIN912 screw | 2 |
| 7 | Metal arrowhead | 2 |
| 8 | M8 washer | 2 |
| 9 | M6 nut | 4 |
| 10 | M5 nut | 4 |
| 11 | Screw M6x15 DIN1001 | 2 |
| 12 | Screw M6x10 DIN1001 | 2 |
| 13 | M5 Washer | 2 |
| 14 | M5 nut | 2 |
| 15 | Plastic zippides | 4 |
| 16 | Plastic ziptides | 4 |
| 17 | License support light | 1 |
| 18 | Reflector | 1 |
| 19 | Support for reflector | 1 |
| 20 | M5x10 screw ISO7380 | 2 |
| 21 | M5 Nut DIN6923 | 2 |

It would be convinient to re-tight the licence support screws, specially the ones that are fixed to the motorcycle, whenever you maintain the vehicle.

Thanks for your attention.