



Lexan® Hardcoated Polycarbonate VStream® Windscreen N20310, Short Dark Tint N20311, Mid Size Light Tint N20312, Tall Clear for Yamaha FZ09

Thank you for purchasing a National Cycle product. Read these instructions carefully and thoroughly before beginning work. Dealers, if installing this windscreen for a customer, please give them this manual. It contains information needed to properly maintain and use this product.



Attention:

Special notes and cautionary measures which can prevent damage to the accessory or motorcycle.



> Note:

Tips for facilitation of operation, control and adjustment, as well as maintenance work.

CONTENTS OF KIT

Item	Description	Part No.	Qty.	Notes
1	VStream® Windscreen	(N20311 shown)	1	
HARDWARE KIT				
2	Bracket	37-374469-000	1	
Bag#1169				
3	Grommet	44-447304-000	4	
4	Cap, Aluminum, Black	34-346037-000	4	
5	Screw, Flat, M6 x 12	51-514212-000	4	



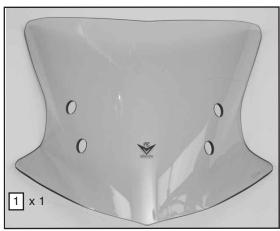




Figure 1

TOOLS5mm and 4mm Hex Wrench



PREPARATION

- 1. Position motorcycle securely on its side stand.
- Remove the 4 stock screws from the front cover. These screws wil be re-used. (5mm Hex Key) Figure 1



Figure 2



Figure 3




Figure 4




Figure 5

INSTALLATION

1. Install one Grommet (3) into each hole on windscreen. Figure 2

Install Bracket

2. Use stock screws to install Bracket (2) to the front cover. (5mm Hex Key) Figure 3

Install VStream windscreen onto bracket.
Some flexing of the screen maybe necessary.
Figure 4

4. Use one M6 Flat Screw (5) and Cap (4) to attach windscreen to mounts. Repeat procedure at all 4 holes. Tighten screws firmly. **Figure 5.** (4mm Hex Key)



CLEANING AND MAINTENANCE

To clean the screen, wash with a clean soft cloth, plenty of warm water and if necessary, a non-abrasive soap such as dishwashing liquid. Flannel or soft chamois make good cleaning cloths. **Paint, glue residue or grease removal:** Moisten cotton with naphtha or turpentine followed by a wash as above.

National Cycle **Shield Wash™** (N1401-01) makes a good daily cleaner and comes with a handy travel size bottle. Shield Wash is safe for all windshields and helmet visors.

Do not clean polycarbonate in hot sun or high temperatures. Do not clean the screen with glass cleaners.

Do not allow brake fluid, alcohol, or strong solvents to contact the screen.

RAIN REPELLENT

Do not use rain protective products made for glass. We recommend National Cycle's **RainZip®** (N1410-01) to keep your windscreen clear in rainy weather.



National Cycle 3-Year Limited Warranty

National Cycle hereby warrants to the original registered owner of a National Cycle polycarbonate windshield for a period of three years from the date of purchase against breakage. This limited warranty is expressly limited to the replacement of the polycarbonate windscreen. This limited warranty does not include scratches, coating failure, cosmetic wear and tear, replacement of hardware, or any consequential damages or expenses

including labor cost of installation, removal and/or replacement, inconvenience, inbound freight expenses or damage to any other component of the motorcycle or any other accessories. Certain chemicals, generally known as acidic hydrocarbons, are known to cause polycarbonate damage and will not be covered under this limited warranty. Please refer to the cleaning instructions supplied with all National Cycle windshields.

WARNING

Never ride your motorcycle with loose accessory mounting hardware. Check the hardware for tightness regularly.

Today's motorcycles are built with enough frame rigidity to withstand the moderate loads imposed on them by the foreseeable addition of an accessory(ies). If an accessory(ies) adversely affects your motorcycle's stability, immediately remove the accessory(ies). Do not ride a motorcycle that exhibits unsafe handling traits.

Have experienced service personnel correct any problem before riding with the accessory(ies) installed. For further questions concerning handling problems associated with an accessory(ies), contact your dealer, motorcycle manufacturer, or accessory manufacturer.

Sunlight reflected off the inside curvature of the windscreen can, at certain times of day, cause extreme heat buildup on the motorcycles instruments and possibly even melt them. Exercise care in parking to avoid this. Park your motorcycle facing the sun or place an opaque object over this area.