



2020 - 2021 LIGHTING CATALOG

MOTORCYCLE

TURN SIGNALS I TAILLIGHTS I HEADLIGHTS I ACCENT LIGHTING

Letric Lighting Co. was founded on the idea of providing premium motorcycle lighting that's easy to install without breaking the bank. We know you have many choices when it comes to buying LED's for your ride, but we want to show you why we are the **best** choice!

Founded in 2018 by the crew at NAMZ Custom Cycle Products, Letric was born with quality in mind. Having silicone conformal coated circuit boards allows us to offer a LIFETIME warranty on our bullet style LED puck inserts. Why a lifetime warranty, because we believe in our manufacturing, testing and final inspection processes. Just like anything we build, every product is scrutinized by professional employees, that love coming to work every day, before it leaves our building.

Most of the lighting in this catalog features our Plug-n-Play technology to make life easier for you. Let's face it, the less time you need to work on your bike, the more time you have to ride it! Plug-n-Play means we have taken the guesswork out of the installation process. Our "replacement" products are designed to plug in and fit just like the factory lighting you are swapping out. It is our goal to provide you with the best experience possible!

Many of our lighting products utilize surface mount LED's that are able to illuminate in multiple colors. This is important because it means that all the LED's on the board stay lit during each color change, making for a brighter light. Surface mount LED's are also less expensive due to the manufacturing process and keeping costs down enables us to pass those savings on to you.

So before you buy LED lighting from just anyone or through a discount website, get to know what Letric Lighting Co. has to offer. We're sure that once you try our lighting, you will know why we are so passionate about what we do.

Letric Lighting Co.





TABLE OF CONTENTS

LED TURN SIGNALS	PAGES 4 - 14
LED TAILLIGHTS	PAGES 15 - 23
LED BAGGER ACCENT LIGHTS	PAGES 24 - 28
 LED HEADLAMPS & PASSING LAMPS	PAGES 29 - 36
LED LICENSE PLATE FRAME LIGHTS	PAGES 37 - 39
	LE LIGHTING CATALOG I Page 3

TURN SIGNALS

One of the easiest and most impactful changes you can make to a bike is swapping out turn signal bulbs for LED's. Why would you want to get rid of those old fashioned incandescent bulbs? Well, for starters, our Bullet LED Inserts are much brighter than a standard bulb, and we accomplish this using 48 high-quality, surface mount LED's on each board. Brighter is better, not just because of the added style and good looks, but because it's safer too.

Our Bullet LED Inserts are sold in pairs and come with an industry leading <u>LIFETIME</u> warranty. (*some restrictions apply) That's right, a lifetime warranty and we can do this because we only use the very best components and manufacturing processes when building our LED products. So if we're so confident in our Bullet LED Inserts, shouldn't you be too?

We offer much more than Bullet LED Inserts. So take a look through our turn signal section, and we are pretty sure you can find what you're looking for!

STANDARD TURN SIGNALS	5
PREMIUM TURN SIGNALS	6
DELUXE TURN SIGNALS	7
FLAT LENS LED INSERTS	8
ENGINE GUARD LIGHTS	8
E-Z INSTALL HARNESS KITS	9
TURN SIGNAL LIGHTBARS	10
ROYAL FLUSH LED INSERTS	11
WINDSHIELD TRIM SIGNALS	13
STILETTO BAG LEDS	13
PREMIUM BAG FILLER LIGHTS	13
GRIP LIGHT INDICATORS	14



Bullet Turn Signal Inserts

- High quality, surface mount LED's
- Available in 1156 or 1157 sockets
- Thick conformal coat protection
- All LED's produce both colors
- Installs in seconds with a Lifetime Warranty!

Note: LLC-B7WA switches between white run to amber turn.



PART NU	MBER	DESCRIPTION
LLC-E	36A	Bullet Style Amber LED Insert, switches from Amber turn to off, 1156 (single) Socket, Pair
LLC-E	36R	Bullet Style Red LED Insert, switches from Red turn to off, 1156 (single) Socket, Pair
LLC-E	37A	Bullet Style Amber LED Insert, switches from Amber run to Amber turn, 1157 (high/low) Socket, Pair
LLC-E	37R	Bullet Style Red LED Insert, switches from Red run to Red turn,1157 (high/low) Socket, Pair
LLC-B	7WA	Bullet Style White Running Light with Amber Turn Signal LED Insert, 1157 (high/low) Socket, Pair (Front ONLY)
	R02	Indian Rear Red LED Turn Signals, Grommets & Lenses, Plug-n-Play. (For use with Badlands ILL-IND-01 Module on Indian 2014-Up Models with center taillight, except Scout)


SWITCHBACKS™ Turn Signal Inserts

- High quality, surface mount LED's
- Available in 1157 socket ONLY
- Thick conformal coat protection
- Run light switches off when turn signal is applied
- Installs in seconds with a Lifetime Warranty!

Note: LLC-BRBT requires custom wiring, each light has (4) wires, run, turn, brake & ground.

	PART NUMBER	DESCRIPTION
	LLC-B7SWA	Bullet Style SWITCHBACKS [™] White Running Light with Amber Turn Signal LED Insert, 1157 (high/low) Socket, Pair (Front ONLY) (White running light shuts off, Amber turn to OFF when turn signal switch is activated)
	LLC-B7SWAA	Bullet Style SWITCHBACKS™ White Running Light with Amber Turn Signal SWITCH to Amber Running Light LED Insert, 1157 (high/low) Socket, Pair (Front ONLY) (White running light shuts off, Amber turn to Amber run when turn signal switch is activated)
	LLC-B7SRR	Bullet Style SWITCHBACKS™ Red Running Light with Red Turn Signal LED Insert, 1157 (high/low) Socket, Pair (Front ONLY) (Red running light shuts off, Red turn to OFF when turn signal switch is activated)
	LLC-B7SRA	Bullet Style SWITCHBACKS [™] Red Running Light with Amber Turn Signal LED Insert, 1157 (high/low) Socket, Pair (Front ONLY) (Red running light shuts off, Amber turn to OFF when turn signal switch is activated)
	LLC-BRBT	Bullet Style 3 in 1, Run-Brake-Turn LED Inserts, universal fitment, custom wiring required. ALL LED's illuminate for a Red running light, Red brake light and Amber turn signal!
сvо	LLC-BJSWA	Standard Bullet Style SWITCHBACKS™ White Running Light with Amber Turn Signal, (Front ONLY) (White running light shuts off, Amber turn to OFF when turn signal switch is activated) Fits: 2016-2020 CVO Models Street Glide, Limited, Road Glide, & Breakout
сvо	LLC-BJSWAA	Standard Bullet Style SWITCHBACKS [™] White Running Light with Amber Turn Signal High Amber Low, (White running light shuts off, Amber turn to Amber run when turn signal switch is activated) Fits: 2016-2020 CVO Models Street Glide, Limited, Road Glide, & Breakout





One-Piece Turn Signal Inserts

- Ultra-Bright, surface mount LED's
- Available in 1156 or 1157 sockets
- Unique aluminum, one-piece design
- All LED's produce both colors
- Installs in seconds with a Lifetime Warranty!

PART NUMBER	DESCRIPTION
LLC-P6A	Premium Bullet Style Amber LED Insert, switches from Amber turn to off, 1156 (single) Socket, Pair
LLC-P6R	Premium Bullet Style Red LED Insert, switches from Red turn to off, 1156 (single) Socket, Pair
LLC-P7A	Premium Bullet Style Amber LED Insert, switches from Amber run to Amber turn, 1157 (high/low) Socket, Pair
LLC-P7R	Premium Bullet Style Red LED Insert, switches from Red run to Red turn, 1157 (high/low) Socket, Pair



SWITCHBACKS™ Turn Signal Inserts

- Ultra-Bright, surface mount LED's
- Available in 1157 socket ONLY
- Unique aluminum, one-piece design
- Run light switches off when turn signal is applied
- Installs in seconds with a Lifetime Warranty!

SWITCHBACK

PART NUMBER	DESCRIPTION
LLC-P7SWA	Premium Bullet Style SWITCHBACKS™ White Running Light with Amber Turn Signal LED Insert, 1157 (high/low) Socket, Pair (Front ONLY) (White running light shuts off, Amber turn to OFF when turn signal switch is activated)
LLC-P7SWAA	Premium Bullet Style SWITCHBACKS™ White Running Light with Amber Turn Signal SWITCH to Amber Running Light LED Insert, 1157 (high/low) Socket, Pair (Front ONLY) (White running light shuts off, Amber turn to Amber run when turn signal switch is activated)
LLC-P7SRR	Bullet Style SWITCHBACKS [™] Red Running Light with Red Turn Signal LED Insert, 1157 (high/low) Socket, Pair (Rear ONLY on models WITH a center taillight) (Red running light shuts off, Red turn to OFF when turn signal switch is activated)
LLC-P7SRA	Bullet Style SWITCHBACKS [™] Red Running Light with Amber Turn Signal LED Insert, 1157 (high/low) Socket, Pair (Rear ONLY on models WITH a center taillight) (Red running light shuts off, Amber turn to OFF when turn signal switch is activated)

COB Turn Signals with Lens

- Super Bright, COB LED's
- Available in 1156 or 1157 sockets
- Clear potted & sealed in lenses
- All LED's produce both colors
- Installs in seconds with a Lifetime Warranty!



PART NUMBER	DESCRIPTION
LLC-D6A	Deluxe Bullet Style Amber LED Insert, switches from Amber turn to off, 1156 (single) Socket, Pair
LLC-D6R	Deluxe Bullet Style Red LED Insert, switches from Red turn to off, 1156 (single) Socket, Pair
LLC-D7A	Deluxe Bullet Style Amber LED Insert, switches from Amber run to Amber turn, 1157 (high/low) Socket, Pair
LLC-D7R	Deluxe Bullet Style Red LED Insert, switches from Red run to Red turn,1157 (high/low) Socket, Pair

SWITCHBACKS™ COB Turn Signals

- Super Bright, COB LED's
- Available in 1157 socket ONLY
- Clear potted & sealed in lenses
- Run light switches off when turn signal is applied
- Installs in seconds with a Lifetime Warranty!

deluxe.



	PART NUMBER	DESCRIPTION
	LLC-D7SWA	Deluxe Bullet Style SWITCHBACKS [™] White Running Light with Amber Turn Signal LED Insert, 1157 (high/low) Socket, Pair (Front ONLY) (White running light shuts off, Amber turn to OFF when turn signal switch is activated)
	LLC-D7SWAA	Deluxe Bullet Style SWITCHBACKS™ White Running Light with Amber Turn Signal SWITCH to Amber Running Light LED Insert, 1157 (high/low) Socket, Pair (Front ONLY) (White running light shuts off, Amber turn to Amber run when turn signal switch is activated)
	LLC-D7SRR	Deluxe Bullet Style SWITCHBACKS™ Red Running Light with Red Turn Signal LED Insert, 1157 (high/low) Socket, Pair (Rear ONLY on models WITH a center taillight) (Red running light shuts off, Red turn to OFF when turn signal switch is activated)
	LLC-D7SRA	Deluxe Bullet Style SWITCHBACKS™ Red Running Light with Amber Turn Signal LED Insert, 1157 (high/low) Socket, Pair (Rear ONLY on models WITH a center taillight) (Red running light shuts off, Amber turn to OFF when turn signal switch is activated)
сvо	LLC-DJSWA	Deluxe Bullet Style SWITCHBACKS [™] White Running Light with Amber Turn Signal, (Front ONLY) (White running light shuts off, Amber turn to OFF when turn signal switch is activated) Fits: 2016-2020 CVO Models Street Glide, Limited, Road Glide, & Breakout
сvо	LLC-DJSWAA	Deluxe Bullet Style SWITCHBACKS [™] White Running Light with Amber Turn Signal High Amber Low, (White running light shuts off, Amber turn to Amber run when turn signal switch is activated) Fits: 2016-2020 CVO Models Street Glide, Limited, Road Glide, & Breakout



3" Flat Lens LED Inserts (Front)

Ultra bright surface mount LED's 100% Plug-n-Play & installs in seconds!

Amber running light and turn signal, 1157 socket

Amber LED Insert, 1157 (high/low) Socket, Pair. Fits: '86-'18 HD Models (Electra Glide, Road King, Heritage Softail & '99-03 Road Glide ONLY) with flat turn signal lenses. FRONT ONLY



- Red turn signal only, 1156 socket
- Ultra bright surface mount LED's
- 100% Plug-n-Play & installs in seconds!





Black Engine Guard Turn Signals

- White run light & Amber turn signal SWITCHBACK
- Ultra bright LED's perfect for supplemental lighting
- Requires custom installation

DESCRIPTION
Black Engine Guard Mounted Lights with White Running Light/Amber Turn Signal, fits all HD 1.25" OD engine guards (crash bar).
-

Chrome Engine Guard Turn Signals

- White run light & Amber turn signal SWITCHBACK
- Ultra bright LED's perfect for supplemental lighting
- Requires custom installation

PART NUMBER

LLC-EGL-C

PART NUMBER

LLC-EGL-B

DESCRIPTION

Chrome Engine Guard Mounted Lights with White Running Light/Amber Turn Signal, fits all HD 1.25" OD engine guards (crash bar).



3" Flat Lens Style Signal Inserts

- Allows Bullet style signals to fit flat lens housings
- Includes pair of aluminum mounting rings
- Adhesive mounting tape holds STANDARD LED's

PART NUMBER	DESCRIPTION
LLC-FLI-02	Flat Lens Inserts: (PAIR) Will retro-fit Bullet LED's for models with 3", flat style signals. Fits: '86-'18 HD Models (Electra Glide, Road King, Heritage Softail & '99-'03 Road Glide ONLY)



PART NUMBER

LLC-FL7A

LLC-RBTH-01



Plug-n-Play Rear Fender Harness for use on '10-'13 Street & Road Glide Models with LLC-BRBT, 3-1 Bullet LED's or Light Bar Kits LLC-RLB-S, LLC-RLB-A, LLC-BLB-S, LLC-BLB-A ONLY.

PART NUMBER

LLC-RBTH-02



Rear Fender Tap Harness fits: '99-'13 XL, '99-'10 Softail, '99-'11 Dyna, '99-'13 ALL FL (except '10-'13 Street & Road Glide Models) use with LLC-BRBT 3-1 Bullet LED's or Light Bar Kits LLC-RLB-S, LLC-RLB-A, LLC-BLB-S, LLC-BLB-A ONLY.

PART NUMBER

LLC-PLCH-01



Passing Lamp Control Harness, 100% Plug-n-Play. (Allows the use of passing lamps while high beam is on.)



when adding additional front turn signals on Street Glide, Road Glide, SE & CVO Models

2006-2008, 100% Plug-n-Play.

NAMZ Front Turn Signal Tap Harness, used when adding additional front turn signals on Road King & Electra Glide Models 1996-2013, 100% Plug-n-Play.

NAMZ Front Turn Signal Tap Harness, used when adding additional front turn signals on Dyna, Softail, Road King, Road Glide, Street Glide & Electra Glide Models, 2014-Up, 100% Plug-n-Play.

Chrome LED Turn Signal Lightbar

- An exact replica of the OEM version
- Pre-wired with 3-way LED's
- Red run light, Red brake light & unique Amber turn



PART NUMBER	DESCRIPTION
LLC-RLB-S	Replacement Rear Fender Chrome Light Bar with LED lighting and SMOKE Lenses, Fits: 1999-Up Glide & FLST Models with existing turn signal lightbar. For easy installation, '99-'13 models except Street & Road Glide use part # LLC-RBTH-02, '10-'13 Street & Road Glide models use part # LLC-RBTH-01, '14-Up models will need to use a Badlands IHL-04 Module. (Provides Red running light, Red brake light and Amber turn)

Chrome LED Turn Signal Lightbar

- An exact replica of the OEM version
- Pre-wired with 3-way LED's
- Red run light, Red brake light & unique Amber turn



PART NUMBER	DESCRIPTION
LLC-RLB-A	Replacement Rear Fender Chrome Light Bar with LED lighting and AMBER Lenses, Fits: 1999-Up Glide & FLST Models with existing turn signal lightbar. For easy installation, '99-'13 models except Street & Road Glide use part # LLC-RBTH-02, '10-'13 Street & Road Glide models use part # LLC-RBTH-01, '14-Up models will need to use a Badlands IHL-04 Module. (Provides Red running light, Red brake light and Amber turn)

Black LED Turn Signal Lightbar

- An exact replica of the OEM version
- Pre-wired with 3-way LED's
- Red run light, Red brake light & unique Amber turn



PART NUMBER	DESCRIPTION
LLC-BLB-S	Replacement Rear Fender Black powder-coated Light Bar with LED lighting and SMOKE Lenses, Fits: 1999-Up Glide & FLST Models with existing turn signal lightbar. For easy installation, '99-'13 models except Street & Road Glide use part # LLC-RBTH-02, '10-'13 Street & Road Glide models use part # LLC-RBTH-01, '14-Up models will need to use a Badlands IHL-04 Module. (Provides Red running light, Red brake light and Amber turn)

Black LED Turn Signal Lightbar

- An exact replica of the OEM version
- Pre-wired with 3-way LED's
- Red run light, Red brake light & unique Amber turn



PART NUMBER	DESCRIPTION
LLC-BLB-A	Replacement Rear Fender Black powder-coated Light Bar with LED lighting and AMBER Lenses, Fits: 1999-Up Glide & FLST Models with existing turn signal lightbar. For easy installation, '99-'13 models except Street & Road Glide use part # LLC-RBTH-02, '10-'13 Street & Road Glide models use part # LLC-RBTH-01, '14-Up models will need to use a Badlands IHL-04 Module. (Provides Red running light, Red brake light and Amber turn)

	 Polished aluminum with All LED's produce both Works great with Badh Sequential Modules!
PART NUMBER	DESCRIPTION
LLC-RFPS-R	Royal Flush G2 LED's, sealed Polished Aluminum body with ULTRA-BRIGHT COB LED's, 9/16" OD. Sold in (6-PK) and works perfect with Badlands Sequential Modules! (RED, 2-wire)
LLC-RFPS-RR	Royal Flush G2 LED's, sealed Polished Aluminum body with ULTRA-BRIGHT COB LED's, 9/16" OD. Sold in (6-PK) and works perfect with Badlands Sequential Modules! (RED-RED, 3-wire)
LLC-RFPS-RA	Royal Flush G2 LED's, sealed Polished Aluminum body with ULTRA-BRIGHT COB LED's, 9/16" OD. Sold in (6-PK) and works perfect with Badlands Sequential Modules! (RED-AMBER, 3-wire)
LLC-RFPS-WAS	Royal Flush G2 LED's, sealed Polished Aluminum body with ULTRA-BRIGHT COB LED's, 9/16" OD. Sold in (6-PK) and is intended to be used for front running lights/turn signals ONLY. (WHITE-AMBER/OFF Switchback, 3-wire)



Royal Flush 9/16" LED's

- Ultra-Bright, COB LED's
- Pre wired & sold in 6-packs
- Black anodized with conical lens •
- All LED's produce both colors •
- Works great with Badlands ٠ Sequential Modules!

PART NUMBER	DESCRIPTION
LLC-RFBS-R	Royal Flush G2 LED's, sealed Black Aluminum body with ULTRA-BRIGHT COB LED's, 9/16" OD. Sold in (6-PK) and works perfect with Badlands Sequential Modules! (RED, 2-wire)
LLC-RFBS-RR	Royal Flush G2 LED's, sealed Black Aluminum body with ULTRA-BRIGHT COB LED's, 9/16" OD. Sold in (6-PK) and works perfect with Badlands Sequential Modules! (RED-RED, 3-wire)
LLC-RFBS-RA	Royal Flush G2 LED's, sealed Black Aluminum body with ULTRA-BRIGHT COB LED's, 9/16" OD. Sold in (6-PK) and works perfect with Badlands Sequential Modules! (RED-AMBER, 3-wire)
LLC-RFBS-WAS	Royal Flush G2 LED's, sealed Black Aluminum body with ULTRA-BRIGHT COB LED's, 9/16" OD. Sold in (6-PK) and is intended to be used for front running lights/turn signals ONLY. (WHITE-AMBER/OFF Switchback, 3-wire)

- Ultra-Bright, COB LED's
- Pre wired & sold in 6-packs ٠
- ith conical lens
- th colors
- llands



Royal Flush 1" LED's

- Ultra-Bright, COB LED's
- Pre wired & sold in 6-packs
- Polished aluminum with conical lens
- All LED's produce both colors
- Works great with Badlands Sequential Modules!



PART NUMBER	DESCRIPTION
LLC-RFPB-R	Royal Flush G2 LED's, sealed Polished Aluminum body with ULTRA-BRIGHT COB LED's, 9/16" OD. Sold in (6-PK) and works perfect with Badlands Sequential Modules! (RED, 2-wire)
LLC-RFPB-RR	Royal Flush G2 LED's, sealed Polished Aluminum body with ULTRA-BRIGHT COB LED's, 9/16" OD. Sold in (6-PK) and works perfect with Badlands Sequential Modules! (RED-RED, 3-wire)
LLC-RFPB-RA	Royal Flush G2 LED's, sealed Polished Aluminum body with ULTRA-BRIGHT COB LED's, 9/16" OD. Sold in (6-PK) and works perfect with Badlands Sequential Modules! (RED-AMBER, 3-wire)
LLC-RFPB-WAS	Royal Flush G2 LED's, sealed Polished Aluminum body with ULTRA-BRIGHT COB LED's, 9/16" OD. Sold in (6-PK) and is intended to be used for front running lights/turn signals ONLY. (WHITE-AMBER/OFF Switchback, 3-wire)

Royal Flush 1" LED's

- Ultra-Bright, COB LED's
- Pre wired & sold in 6-packs
- Black anodized with conical lens
- All LED's produce both colors
- Works great with Badlands Sequential Modules!



PART NUMBER	DESCRIPTION
LLC-RFBB-R	Royal Flush G2 LED's, sealed Black Aluminum body with ULTRA-BRIGHT COB LED's, 1" OD. Sold in (6-PK) and works perfect with Badlands Sequential Modules! (RED, 2-wire)
LLC-RFBB-RR	Royal Flush G2 LED's, sealed Black Aluminum body with ULTRA-BRIGHT COB LED's, 1" OD. Sold in (6-PK) and works perfect with Badlands Sequential Modules! (RED-RED, 3-wire)
LLC-RFBB-RA	Royal Flush G2 LED's, sealed Black Aluminum body with ULTRA-BRIGHT COB LED's, 1" OD. Sold in (6-PK) and works perfect with Badlands Sequential Modules! (RED-AMBER, 3-wire)
LLC-RFBB-WAS	Royal Flush G2 LED's, sealed Black Aluminum body with ULTRA-BRIGHT COB LED's, 1" OD. Sold in (6-PK) and is intended to be used for front running lights/turn signals ONLY. (WHITE-AMBER/OFF Switchback, 3-wire)

Windshield Trim with Run Light & Turn Signals

- Chrome trim with Amber run lights & Amber turn signals
- Designed to fit 2014-Up FLHX & FLHT Models
- · Easy to install & comes with stainless steel hardware

PART NUMBER	DESCRIPTION
LLC-WT-STS	Chrome windshield trim with Amber running lights & Amber turn signals, fits 2014- Up FLHX & FLHT Models. Easy to install using our quick install harness on page 9 of this catalog.

Chrome Stiletto Bag LED's

- Offers run light, brake light & turn signals
- Ultra-Bright LED's, Plug-n-Play & simple to install
- Intended to fit 2014-Up hard saddle bags



PART NUMBER	DESCRIPTION
LLC-SSBL-C	Chrome Stiletto Saddle Bag LED Lights, provides running light, brake light and turn signal functions, installs in seconds, quick-disconnect & 100% Plug-n-Play! Fits: 2014-Up OEM (Hard) Saddle Bags.

Black Stiletto Bag LED's

- Offers run light, brake light & turn signals
- Ultra-Bright LED's, Plug-n-Play & simple to install
- Intended to fit 2014-Up hard saddle bags

PART NUMBER	DESCRIPTION
LLC-SSBL-B	Black Stiletto Saddle Bag LED Lights, provides running light, brake light and turn signal functions, installs in seconds, quick-disconnect & 100% Plug-n-Play! Fits: 2014-Up OEM (Hard) Saddle Bags.

Premium Bag Filler Lights/Signals

- Offers run light, brake light & turn signals
- Installs in the saddle bag supports on 2014-Up FL's
- Easy to install and is 100% Plug-n-Play



PART NUMBER DESCRIPTION LLC-PSBF-B Premium Black Saddlebag Filler Support LED Inserts, Fits: 2014-Up Road Glide, Road King, Ultra, Electra Glide & CVO Models with exposed (oval opening) saddlebag brackets. Backlit LED for running light and ultra-bright turn signal & brake functions. 100% Plug-n-Play!



Black Grip Light Indicators

- White run light & Amber turn signal
- Ultra bright LED's perfect for supplemental lighting
- Requires custom installation


PART NUMBER	DESCRIPTION
LLC-BBE-TS	Black Cap LED Grip Light Indicator Lights, dual function, WHITE running light and AMBER turn signal light, Pair
	 Polished Grip Light Indicators White run light & Amber turn signal Ultra bright LED's perfect for supplemental lightin Requires custom installation
PART NUMBER	DESCRIPTION
LLC-PBE-TS	Polished Cap LED Grip Light Indicator Lights, dual function, WHITE running light and AMBER turn signal light, Pair
	 Brass Grip Light Indicators White run light & Amber turn signal Ultra bright LED's perfect for supplemental lightin Requires custom installation
PART NUMBER	DESCRIPTION
LLC-NBE-TS	Brass Cap LED Grip Light Indicator Lights, dual function, WHITE running light and AMBER turn signal light, Pair
No.	 Black Surface Mount Indicators White run light & Amber turn signal Ultra bright LED's perfect for supplemental lightin Requires custom installation
PART NUMBER	DESCRIPTION
LLC-BSM-TS	Black Surface Mount Signal Indicator Lights, dual function, WHITE running light and AMBER turn signal light, Pair
	 Polished Surface Mount Indicators White run light & Amber turn signal Ultra bright LED's perfect for supplemental lightin Requires custom installation
PART NUMBER	DESCRIPTION
	Polished Surface Mount Signal Indicator Lights, dual function, WHITE running light

LED TAILLIGHTS

The second most popular lighting upgrade is to swap out the stock taillight with an LED version. There are options... not only do we offer "OEM style"/Squareback LED taillights, we also have "Slantback," which feature a slanted surface area for a more aggressive look. We even have a "Low Profile" version Slantback as well! These Low Pro taillights have an even thinner profile than Slantbacks and provide the smallest OEM style taillight available.

All of our taillights come with stainless steel mounting screws, just because we want you to have all that you need when it's time to install. Our goal is to provide simple time saving solutions! All taillights feature Plug-n-Play connections (except for turn signals) to make the install short and sweet. And because we don't take short cuts, we give you color matching wires and the OEM terminals so you can easily hook up the optional/pre-installed turn signals on select taillights!

Letric Lighting Co. also offers OEM style replacement LED's for Softail®, Dyna® and XL® Models. These lights are designed to fit just like the originals and offer ultra-bright LED's keeping your back end more visible!



SLANTBACK LED TAILLIGHTS	16
SQUAREBACK LED TAILLIGHTS	19
SOFTAIL® TAILLIGHT ASSEMBLY	21
DYNA® TAILLIGHT ASSEMBLY	21
SOFTAIL® BREAKOUT TAILLIGHT	22
SPORTSTER® TAILLIGHT	22
FOLDABLE SIDE TAG MOUNT	23



Slantback Standard LED Taillights

- Clear license plate window
- 100% Plug-n-Play & comes with stainless screws
- Fits most '99-Up models with center taillight

PART NUMBER	DESCRIPTION
LLC-STL-R	Slantback LED Taillight, 100% Plug-n-Play, a RED LENS, clear license plate window & fits HD models with squareback taillight from '99-Up. Comes complete with OEM connector and stainless steel mounting screws for an easy installation.



Slantback Standard LED Taillights

- Clear license plate window
- 100% Plug-n-Play & comes with stainless screws
- Fits most '99-Up models with center taillight

PART NUMBER	DESCRIPTION
	Slantback LED Taillight, 100% Plug-n-Play, SMOKE LENS, clear license plate window & fits HD models with squareback taillight from '99-Up. Comes complete with OEM connector and stainless steel mounting screws for an easy installation.



Slantback Honeycomb LED Taillights

- Clear license plate window
- 100% Plug-n-Play & comes with stainless screws
- Fits most '99-Up models with center taillight

PART NUMBER	DESCRIPTION	
LLC-SHTL-R	Slantback Honeycomb LED Taillight, 100% Plug-n-Play, RED LENS, clear license plate window & fits HD models with squareback taillight from '99-Up. Comes complete with OEM connector and stainless steel mounting screws for an easy installation.	



Slantback Honeycomb LED Taillights

- Clear license plate window
- 100% Plug-n-Play & comes with stainless screws
- Fits most '99-Up models with center taillight

PART NUMBER	DESCRIPTION
LLC-SHTL-S	Slantback Honeycomb LED Taillight, 100% Plug-n-Play, SMOKE LENS, clear license plate window & fits HD models with squareback taillight from '99-Up. Comes complete with OEM connector and stainless steel mounting screws for an easy installation.

Slantback Low-Profile LED Taillights

Clear license plate window

PART

LLC

- 100% Plug-n-Play & comes with stainless screws
- Fits most '99

99-Up models with center taillight	
NUMBER	DESCRIPTION
-SLTL-R	Slantback Low-Profile LED Taillight, 100% Plug-n-Play, RED LENS, clear license plate window & fits HD models with squareback taillight from '99-Up. Comes complete with OEM connector and stainless steel mounting screws for an easy

Slantback Low-Profile LED Taillights

- Clear license plate window •
- 100% Plug-n-Play & comes with stainless screws

installation.

Fits most '99-Up models with center taillight •



PART NUMBER	DESCRIPTION
LLC-SLTL-S	Slantback Low-Profile LED Taillight, 100% Plug-n-Play, SMOKE LENS, clear license plate window & fits HD models with squareback taillight from '99-Up. Comes complete with OEM connector and stainless steel mounting screws for an easy installation.

Slantback SO-LO Low-Profile LED Taillights

- Clear license plate window
- 100% Plug-n-Play & comes with stainless screws
- Fits most '99-Up models with center taillight

PART NUMBER	DESCRIPTION
LLC-SLTL-RT	Slantback SO-LO Low-Profile LED Taillight, 100% Plug-n-Play, RED LENS, & fits HD models with squareback taillight from '99-Up. Has optional/integrated turn signals WITH license plate window.

Slantback SO-LO Low-Profile LED Taillights

- Clear license plate window •
- 100% Plug-n-Play & comes with stainless screws •
- Fits most '99-Up models with center taillight



PART NUMBER DESCRIPTION Slantback SO-LO Low-Profile LED Taillight, 100% Plug-n-Play, SMOKE LENS, & fits HD models with squareback taillight from '99-Up. Has optional/integrated turn LLC-SLTL-ST signals WITH license plate window.

Premium Slantback LED Taillights

- Clear license plate window
- 100% Plug-n-Play & comes with stainless screws
- Fits most '99-Up models with center taillight

·	
PART NUMBER	DESCRIPTION
LLC-PSTL-R	Premium Slantback LED Taillight, 100% Plug-n-Play, RED LENS, clear license plate window & fits HD models with squareback taillight from '99-Up. LIFETIME WARRANTY

Premium Slantback LED Taillights

- Clear license plate window
- 100% Plug-n-Play & comes with stainless screws
- Fits most '99-Up models with center taillight



PART NUMBER	DESCRIPTION
LLC-PSTL-S	Premium Slantback LED Taillight, 100% Plug-n-Play, SMOKE LENS, clear license plate window & fits HD models with squareback taillight from '99-Up. LIFETIME WARRANTY



Squareback LED Taillights

- WITH license plate window
- Optional integrated Amber turn signals!
- · Fits most '84-'99 models with center taillight



PART NUMBER	DESCRIPTION
LLC-SQTL-RT	Squareback Red LED Taillight, 100% Plug-n-Play, Fits ALL models with OEM squareback taillight from '84-'99. Has optional/integrated Amber turn signals, WITH license plate window.

Squareback LED Taillights

- WITH license plate window
- Optional integrated Amber turn signals!
- · Fits most '84-'99 models with center taillight



PART NUMBER	DESCRIPTION
LLC-SQTL-ST	Squareback Smoke LED Taillight, 100% Plug-n-Play, Fits ALL models with OEM squareback taillight from '84-'99. Has optional/integrated Amber turn signals, WITH license plate window.

Squareback LED Taillights

- WITH license plate window
- Optional integrated Amber turn signals!
- Fits most '84-'99 models with center taillight

10	

PART NUMBER	DESCRIPTION
LLC-SQTL-CT	Squareback Clear LED Taillight, 100% Plug-n-Play, Fits ALL models with OEM squareback taillight from '84-'99. Has optional/integrated Amber turn signals, WITH license plate window.

Squareback LED Taillights

- WITH license plate window
- Optional integrated Amber turn signals!
- Fits most '99-Up models with center taillight



PART NUMBER	DESCRIPTION	
LLC-SQTL-RA	Squareback Red LED Taillight, 100% Plug-n-Play, Fits ALL models with OEM squareback taillight from "99-Up. Has optional/integrated Amber turn signals, WITH license plate window.	



Squareback LED Taillights

- WITH license plate window
- Optional integrated turn signals!
- Fits most '99-Up models with center taillight

PART NUMBER	DESCRIPTION
	Squareback Smoke LED Taillight, 100% Plug-n-Play, Fits ALL models with OEM squareback taillight from "99-Up. Has optional/integrated Amber turn signals, WITH license plate window.



Squareback LED Taillights

- WITH license plate window
- Optional integrated turn signals!
- · Fits most '99-Up models with center taillight

PART NUMBER	DESCRIPTION
LLC-SQTL-CA	Squareback Clear LED Taillight, 100% Plug-n-Play, Fits ALL models with OEM squareback taillight from "99-Up. Has optional/integrated Amber turn signals, WITH license plate window.



PART NUMBER

LLC-SQTL-CB

Squareback LED Taillights

- WITH license plate window
- Smoke lens Black housing
- Fits most '99-Up models with center taillight

DESCRIPTION

Squareback **Black** LED Taillight with **Chrome** Housing/Clear Lens, 100% Plug-n-Play, Fits ALL models with OEM squareback taillight from 1999 to Current. **WITH** license plate window.



LLC-STTL-RS



Softail® Replacement LED Taillight, **RED LENS** Fits: '06-later FXST, FXSTB, FXSTC, FXSTS and FLSTSB models. (with optional/integrated turn signals)

PART NUMBER

LLC-STTL-SS



Softail® Replacement LED Taillight, **SMOKE LENS** Fits: '06-later FXST, FXSTB, FXSTC, FXSTS & FLSTSB models. (with optional/integrated turn signals)

PART NUMBER

LLC-STTL-CS



Softail® Replacement LED Taillight, **CLEAR LENS** Fits: '06-later FXST, FXSTB, FXSTC, FXSTS and FLSTSB models. (with optional/integrated turn signals)



LLC-DTL-RS



Dyna® Replacement LED Taillight, **RED LENS** Fits: '08-'13 Dyna Fat Bob FXDF models. (with optional/integrated turn signals)

PART NUMBER



Dyna® Replacement LED Taillight, **SMOKE LENS** Fits: '08-'13 Dyna Fat Bob FXDF models. (with optional/integrated turn signals)



PART NUMBER

LLC-DTL-CS

Dyna® Replacement LED Taillight, **CLEAR LENS** Fits: '08-'13 Dyna Fat Bob FXDF models. (with optional/integrated turn signals)



Softail Breakout® Replacement LED Taillight, **RED LENS** Fits: 2013-2016 FXSB ONLY.

PART NUMBER

LLC-STBT-S



Softail Breakout® Replacement LED Taillight, **SMOKE LENS** Fits: 2013-2016 FXSB ONLY.

PART NUMBER

LLC-STBT-C



Softail Breakout® Replacement LED Taillight, **CLEAR LENS** Fits: 2013-2016 FXSB ONLY.



Sportster® Replacement LED Taillight, **RED LENS** Fits: Roadster, Forty-Eight, Iron, 883L, 1200L, 883N, 1200N & 1200V Models.

Sportster® Replacement LED Taillight, **SMOKE LENS** Fits: Roadster, Forty-Eight, Iron, 883L, 1200L, 883N, 1200N & 1200V Models. Sportster® Replacement LED Taillight, **CLEAR LENS** Fits: Roadster, Forty-Eight, Iron, 883L, 1200L, 883N, 1200N & 1200V Models.

LLC-XLD-SMT



XL & Dyna Foldable Side Tag Mount with clear lens, LED License Plate Light, Fits: Sportster, Dyna Models & custom applications. (sold each)





BAGGER LIGHTS

Letric Lighting Co. prides itself on having a wide offering of LED lighting for all models, and baggers are no exception. The bagger or "Geezer Glide," as they were known as back in the day, have become very popular over the last 10-years. Big front wheels, cut and raked frames or even high performance engines and suspension are all very popular modifications today. Along with all of these options, having the right lighting is key!

Swapping out OEM lighting for LED versions is done for many reasons. Riders are concerned with looks, style or even the fact that LED lighting draws far less current than standard incandescent or halogen bulbs. But whatever your reason, we offer plenty of options. Our goal is to offer style, performance and an easy installation. And all of the lights in this section meet that criteria and hopefully exceed all of our expectations!

Our Tour Pack LED's, Fender Tip Tri-Bar and Rear Fender Fascia Kits are designed to fit just like the "OEM" versions, while our Saddlebag Spoilers, Rails and Tour Pack Wing LED Lights, all add the extra style you're looking for with only a touch of custom work on your part. *NOTE, black or "paint ready" items do not have to be painted but are noted because they can be if you choose.

SADDLEBAG RAIL LED'S	25
SADDLEBAG LID SPOILER LED'S	25
TOUR PACK LIGHTBAR LED'S	26
REAR FENDER FASCIA LED KITS	27
TOUR PACK WING LED	28
FENDER TIP TRI-BAR LED	28



LED Saddlebag Rails

- Chrome plated, saddlebag lid luggage rail
- Ultra bright Red LED's
- Requires custom installation

PART NUMBER	DESCRIPTION
	Chrome Saddlebag Lid Rail Guard with Light Kit, Fits: 1993 through 2013 OEM Hard Saddlebags. Provides RED running light and RED brake or turn signal functions. (comes complete with wiring harness and mounting hardware)

LED Saddlebag Rails

- Black powder-coated, saddlebag lid luggage rail
- Ultra bright Red LED's
- Requires custom installation

	(e)see a
PART NUMBER	DESCRIPTION
LLC-SBLR-B	Chrome Saddlebag Lid Rail Guard with Light Kit, Fits: 1993 through 2013 OEM Hard Saddlebags. Provides RED running light and RED brake or turn signal functions. (comes complete with wiring harness & mounting hardware)

LED Saddlebag Lid Spoiler Kit

- Paint ready finish with high/low intensity LED's
- Comes complete with hardware & wiring harness
- Requires custom installation, 1993-2013

PART NUMBER	DESCRIPTION
LLC-SBSL	Black (paint-ready) Saddlebag Lid LED Spoiler Kit, Fits: 1993 through 2013 OEM Hard Saddlebags. Provides RED running light and RED brake or turn signal functions. (comes complete with wiring harness & mounting hardware)

LED Saddlebag Lid Spoiler Kit

- Paint ready finish with high/low intensity LED's
- Comes complete with hardware & wiring harness
- Requires custom installation, 2014-Up



PART NUMBER	DESCRIPTION
LLC-SBSL-CB	Black (paint-ready) Saddlebag Lid LED Spoiler Kit, Fits: 2014-Up OEM Hard Saddlebags. Provides RED running light and RED brake or turn signal functions. (comes complete with wiring harness & mounting hardware)



Tour Pack LED Lightbar

- Chrome plated housing
- Simple installation, uses factory mounting holes
- Fits '97-'08 King Tour Packs

PART NUMBER	DESCRIPTION
LLC-KTP-C01	Chrome King or Classic Tour Pack Replacement LED Kit, Fits 1997-2008 King/Classic OEM Tour Pack.
	 <i>Tour Pack LED Lightbar</i> Black paint-ready housing Simple installation, uses factory mounting housing Fits '97-'08 King Tour Packs
PART NUMBER	DESCRIPTION
LLC-KTP-B01	Black (paint-ready) King or Classic Tour Pack Replacement LED Kit, Fits 1997- 2008 King/Classic OEM Tour Pack
12th	 <i>Tour Pack LED Lightbar</i> Chrome plated housing Simple installation, uses factory mounting he Fits '09-'13 King Tour Packs
PART NUMBER	DESCRIPTION
LLC-KTP-C02	Chrome King or Classic Tour Pack Replacement LED Kit, Fits 2009-2013 King/Classic OEM Tour Pack
	 <i>Tour Pack LED Lightbar</i> Black paint-ready housing Simple installation, uses factory mounting he Fits '09-'13 King Tour Packs
PART NUMBER	DESCRIPTION
	Black (paint-ready) King or Classic Tour Pack Replacement LED Kit, Fits 2009- 2013 King/Classic OEM Tour Pack
LLC-KTP-B02	

Tour Pack LED Lightbar

- Black paint-ready housing
- Simple installation, uses factory mounting holes
- Fits '14-Up King Tour Packs



PART NUMBER	DESCRIPTION
LLC-KTP-B03	Black (paint-ready) RED LENS King or Classic Tour Pack Replacement LED Kit, Fits 2014-Up King/Classic OEM Tour Pack.

Tour Pack LED Lightbar

- Black paint-ready housing
- · Simple installation, uses factory mounting holes
- Fits '14-Up King Tour Packs



PART NUMBER	DESCRIPTION
LLC-KTP-S03	Black (paint-ready) SMOKE LENS King or Classic Tour Pack Replacement LED Kit, Fits 2014-Up King/Classic OEM Tour Pack.



PART NUMBER



Black (paint-ready) Rear Fender Fascia Kit with Turn Signals & Wiring Harness, Fits: **2014-Up** Street Glide® and Road Glide® Models. **Red** lenses with **Red** LED's.

Black (paint-ready) Rear Fender Fascia Kit with Turn Signals & Wiring Harness, Fits: **2009-2013** Street Glide® and Road Glide® Models. **Clear** lenses with **Red** LED's.

LETRIC LIGHTING CATALOG | Page 27

LLC-TPW



LLC-TB-TSS



Black (paint-ready) Tour Pack LED Wing Kit, Fits: 1993-2013 Touring Models. Custom installation required.



Tri-Bar Fender Tip LED Light with optional/intergrated turn signals, **SMOKE LENS** Fits: '06-'09 Street Glide® and Road Glide® Models. (Separate turn signal wiring required.)



Tri-Bar Fender Tip LED Running Light, **SMOKE LENS** and Plug-n-Play, RUN-BRAKE-TURN Signal module with Load Equalizer, Fits: '10-'13 Street and Road Glide Models. Allows customer to use LED's for turn signals in front and rear with NO additional modules or modifications!



Tri-Bar Fender Tip LED Running & Brake Light, **SMOKE LENS** Fits: '14-'Up Street and Road Glide Models. 100% Plug-n-Play!

LED HEADLAMPS

Letric Lighting Co. is the new LED supplier on the scene but we **do** have the experience to deliver. We have the very same foundation in place that our parent company, NAMZ Custom Cycle Products, was founded on back in 1999! Quality products and consistency is what were are made of.

The reason we created Letric Lighting Co was to offer customers an option for premium LED lighting at a fair price. Sure, there are many options out there, but **NOBODY** can offer the wiring expertise, industry leading lighting modules and now LED's like we can. We feel our catalog offers just that and you can feel comfortable buying from a company you can rely on!

In this section, you will find replacement LED lamps for 4.5" passing/fog lamps, with and without brackets & turn signals, 5.75" and 7" headlights and Road Glide® Models. Easy to install and available in chrome or black finishes, these LED replacement lamps are a perfect upgrade from OEM standard sealed lamps or 55/60 watt halogen bulbs. Will fit most headlights and applications including CAN/Bus models 2011-Up Softails®, 2012-Up Dynas® or 2014-Up FL/Dresser® **without** causing codes. It's about value, and you can't beat the quality as we also have the service to back up everything we sell.

4.5" LED PASSING LAMPS	30
4.5" LED LAMPS w/BUCKET	30
4.5" LED LAMPS w/BRACKET	31
4.5" LED LAMPS w/SIGNALS	32
5.75" LED LAMPS	33
7" LED LAMPS	34
7" LAMP & 4.5" PASS LAMP KITS	35
7" LED PREMIUM LAMPS	35
ROAD GLIDE® LED LAMPS	36



4.5" **Black** LED Auxiliary Fog/Passing Lights. (pair) (includes pigtail for Plug-n-Play universal fitment, 1997-Up)

LLC-LPL-C

4.5" **Chrome** LED Auxiliary Fog/Passing Lights. (pair) (includes pigtail for Plug-n-Play universal fitment, 1997-Up)



PART NUMBER

LLC-PL-BB

4.5" **Black** LED Auxiliary Fog/Passing Lights with **Black** Bucket, fits most 1997-Up HD Glide Models. (pair)

PART NUMBER
LC-PL-BCPART NUMBER
LC-PL-CBPART NUMBER
LC-PL-CCImage: the transformed state of the transformed

4.5" **Chrome** LED Auxiliary Fog/Passing Lights with **Black** Bucket, fits most 1997-Up HD Glide Models. (pair)

4.5" **Chrome** LED Auxiliary Fog/Passing Lights with **Chrome** Bucket, fits most 1997-Up HD Glide Models. (pair)

Lights with Chrome Bucket, fits most

1997-Up HD Glide Models. (pair)

LLC-PLB-CB



4.5" **Black** LED Auxiliary Fog/Passing Lights w/**Chrome** Bucket and mounting bracket, fits most 1997-Up HD Glide Models. (pair)

PART NUMBER

LLC-PLB-CC



4.5" Chrome LED Auxiliary Fog/Passing Lights w/Chrome Bucket and mounting bracket, fits most 1997-Up HD Glide Models. (pair)

PART NUMBER

LLC-PLB-BC



4.5" **Chrome** LED Auxiliary Fog/Passing Lights w/**Black** Bucket and mounting bracket, fits most 1997-Up HD Glide Models. (pair)

PART NUMBER



4.5" **Black** LED Auxiliary Fog/Passing Lights w/**Black** Bucket and mounting bracket, fits most 1997-Up HD Glide Models. (pair)

LLC-PLBTS-CC



LLC-PLBTS-BB



4.5" **Chrome** LED Auxiliary Fog/Passing Lights w/bullet LED turn signals, choice of lenses, **Chrome** Bucket and mounting bracket, fits most 1997-Up HD Glide Models. (pair)



4.5" **Black** LED Auxiliary Fog/Passing Lights w/bullet LED turn signals, choice of lenses, **Black** Bucket and mounting bracket, fits most 1997-Up HD Glide Models. (pair)

PART NUMBER

LLC-PLBTS-CB



4.5" **Black** LED Auxiliary Fog/Passing Lights w/bullet LED turn signals, choice of lenses, **Chrome** Bucket and mounting bracket, fits most 1997-Up HD Glide Models. (pair)

PART NUMBER

LLC-PLBTS-BC



4.5" **Chrome** LED Auxiliary Fog/Passing Lights w/bullet LED turn signals, choice of lenses, **Black** Bucket and mounting bracket, fits most 1997-Up HD Glide Models. (pair)

LLC-LH-5B



5.75" LED **Black** Premium Headlamp, 100% Plug-n-Play. (Fits most 5.75" headlight buckets)

LLC-LH-5C

PART NUMBER



5.75" LED **Chrome** Premium Headlamp, 100% Plug-n-Play. (Fits most 5.75" headlight buckets)

PART NUMBER

LLC-LHC-5B



5.75" LED **Black** Buck-Shot Style mini-multi Headlamp, 100% Plugn-Play! (14-mini LED's with horizontal bar, 8-low beam and an additional 6 LED's lit for high beam)



LLC-LHP-7B



7" LED **Black** Halo Style Headlamp, 100% Plug-n-Play, includes mounting adapter!



PART NUMBER

7" LED **Chrome** Halo Style Headlamp, 100% Plug-n-Play, includes mounting adapter!



7" LED **Black** Premium Headlamp, 100% Plug-n-Play, includes mounting adapter!



7" LED **Chrome** Premium Headlamp, 100% Plug-n-Play, includes mounting adapter!

LLC-LHK-7B



7" LED **Black** Lamp, Premium Headlamp w/ (2) 4.5" **Black** Fog/Passing Lamps, 100% Plug-n-Play, includes mounting adapter!

PART NUMBER

LLC-LHK-7C



7" LED Chrome Lamp, Premium Headlamp w/ (2) 4.5" Chrome Fog/Passing Lamps, 100% Plug-n-Play, includes mounting adapter!



7" LED Black **Buck-Shot** Style mini-multi Headlamp, 100% Plug-n-Play, includes mounting adapter!

7" LED Black **Cyclops Division** Style narrow-beam Headlamp, 100% Plug-n-Play, includes mounting adapter!

LLC-LRH-BC



LED **Chrome** Headlamps/**Black** Housing with Hi/Low Beam Lamps, Fits Road Glide Models 1998-2013

PART NUMBER

LLC-LRH-BB



LED **Black** Headlamps & Housing with Hi/Low Beam Lamps, Fits Road Glide Models 1998-2013

PART NUMBER

LLC-LRHP-BB

LED **Black** Headlamps & Housing with Dual 5.75" Projector Lamps, Fits Road Glide Models 1998-2013

PART NUMBER

LLC-LRHP-CC



LED **Chrome** Headlamps & Housing with Dual 5.75" Projector Lamps, Fits Road Glide Models 1998-2013

PART NUMBER

LLC-LRHP-BC

LED **Chrome** Headlamps/Black Housing with Dual 5.75" Projector Lamps, Fits Road Glide Models 1998-2013



PART NUMBER

LLC-LRHP-CB

LED **Black** Headlamps/Chrome Housing with Dual 5.75" Projector Lamps, Fits Road Glide Models 1998-2013

Matte Black Perfect Plate Light

- Super-Bright, multifunction COB LED's
- Offers running light, brake light & turn signal functions
- Matte black powder-coat finish





PART NUMBER	DESCRIPTION
LLC-PPL-M	Perfect Plate Light™ License Plate Frame, Matte Black , features running light, brake light, license plate light & Switchback turn signals, hardwired for universal fitment. (Includes mounting hardware.)
LLC-PPL-M1	Perfect Plate Light [™] License Plate Frame, Matte Black , features running light, brake light, license plate light & Switchback turn signals, 100% Plug-n-Play fits: (Sportster 1999-2003), (Dyna 1997-2017), (Softail 1997-2017) Models: FXDF, FXDB/P, FXDWG, FLD, FXDC/L, FLSTC, FLSTF/B, FLSTN, FXST), (Road King & Electra Glide 1996-2013) (Road Glide 1998-2009) (Street Glide 2006-2009). (Includes mounting hardware.)
LLC-PPL-M2	Perfect Plate Light [™] License Plate Frame, Matte Black , features running light, brake light, license plate light & Switchback turn signals, 100% Plug-n-Play fits: (Sportster 2004-2013). (Includes mounting hardware.)
LLC-PPL-M3	Perfect Plate Light [™] License Plate Frame, Matte Black , features running light, brake light, license plate light & Switchback turn signals, 100% Plug-n-Play fits: (Road Glide, Street Glide 2010-2013). (Includes mounting hardware.)
LLC-PPL-M4	Perfect Plate Light™ License Plate Frame, Matte Black , features running light, brake light, license plate light & Switchback turn signals, 100% Plug-n-Play fits: (FLH & FLT CVO & Screaming Eagle 2009-2013). (Includes mounting hardware.)
LLC-PPL-M5	Perfect Plate Light [™] License Plate Frame, Matte Black , features running light, brake light, license plate light & Switchback turn signals, 100% Plug-n-Play fits: (Softail 2011-2017 FXS/B and 2012-2017 FLS/S Models ONLY). (Includes mounting hardware.)
LLC-PPL-M6	Perfect Plate Light [™] License Plate Frame, Matte Black , features running light, brake light, license plate light & Switchback turn signals, 100% Plug-n-Play fits: (Sportster 2014 to Current). (Includes mounting hardware.)
LLC-PPL-M7	Perfect Plate Light [™] License Plate Frame, Matte Black , features running light, brake light, license plate light & Switchback turn signals, 100% Plug-n-Play fits: (Sportster 2014 to Current). (Includes mounting hardware.)

Gloss Black Perfect Plate Light

- Super-Bright, multifunction COB LED's
- Offers running light, brake light & turn signal functions
- Gloss black powder-coat finish





PART NUMBER	DESCRIPTION
LLC-PPL-G	Perfect Plate Light™ License Plate Frame, Gloss Black , features running light, brake light, license plate light & Switchback turn signals, hardwired for universal fitment. (Includes mounting hardware.)
LLC-PPL-G1	Perfect Plate Light [™] License Plate Frame, Gloss Black , features running light, brake light, license plate light & Switchback turn signals, 100% Plug-n-Play fits: (Sportster 1999-2003), (Dyna 1997-2017), (Softail 1997-2017) Models: FXDF, FXDB/P, FXDWG, FLD, FXDC/L, FLSTC, FLSTF/B, FLSTN, FXST), (Road King & Electra Glide 1996-2013) (Road Glide 1998-2009) (Street Glide 2006-2009). (Includes mounting hardware.)
LLC-PPL-G2	Perfect Plate Light™ License Plate Frame, Gloss Black , features running light, brake light, license plate light & Switchback turn signals, 100% Plug-n-Play fits: (Sportster 2004-2013). (Includes mounting hardware.)
LLC-PPL-G3	Perfect Plate Light™ License Plate Frame, Gloss Black , features running light, brake light, license plate light & Switchback turn signals, 100% Plug-n-Play fits: (Road Glide, Street Glide 2010-2013). (Includes mounting hardware.)





Gloss Black Perfect Plate Light

- Super-Bright, multifunction COB LED's
- Offers running light, brake light & turn signal functions
- Gloss black powder-coat finish

Note: Gloss Black Perfect Plate Lights continued from privious page.

PART NUMBER	DESCRIPTION
LLC-PPL-G4	Perfect Plate Light [™] License Plate Frame, Gloss Black , features running light, brake light, license plate light & Switchback turn signals, 100% Plug-n-Play fits: (FLH & FLT CVO & Screaming Eagle 2009-2013). (Includes mounting hardware.)
LLC-PPL-G5	Perfect Plate Light [™] License Plate Frame, Gloss Black , features running light, brake light, license plate light & Switchback turn signals, 100% Plug-n-Play fits: (Softail 2011-2017 FXS/B and 2012-2017 FLS/S Models ONLY). (Includes mounting hardware.)
LLC-PPL-G6	Perfect Plate Light [™] License Plate Frame, Gloss Black , features running light, brake light, license plate light & Switchback turn signals, 100% Plug-n-Play fits: (Sportster 2014 to Current). (Includes mounting hardware.)
LLC-PPL-G7	Perfect Plate Light [™] License Plate Frame, Gloss Black , features running light, brake light, license plate light & Switchback turn signals, 100% Plug-n-Play fits: (Sportster 2014 to Current). (Includes mounting hardware.)

Perfect™ Plate





- Super-Bright, multifunction COB LED's
- Offers running light, brake light & turn signal functions
- Show Chrome plated finish

PART NUMBER	DESCRIPTION
LLC-PPL-C	Perfect Plate Light™ License Plate Frame, Chrome , features running light, brake light, license plate light & Switchback turn signals, hardwired for universal fitment. (Includes mounting hardware.)
LLC-PPL-C1	Perfect Plate Light [™] License Plate Frame, Chrome , features running light, brake light, license plate light & Switchback turn signals, 100% Plug-n-Play fits: (Sportster 1999-2003), (Dyna 1997-2017), (Softail 1997-2017) Models: FXDF, FXDB/P, FXDWG, FLD, FXDC/L, FLSTC, FLSTF/B, FLSTN, FXST), (Road King & Electra Glide 1996-2013) (Road Glide 1998-2009) (Street Glide 2006-2009). (Includes mounting hardware.)
LLC-PPL-C2	Perfect Plate Light™ License Plate Frame, Chrome , features running light, brake light, license plate light & Switchback turn signals, 100% Plug-n-Play fits: (Sportster 2004-2013). (Includes mounting hardware.)
LLC-PPL-C3	Perfect Plate Light™ License Plate Frame, Chrome , features running light, brake light, license plate light & Switchback turn signals, 100% Plug-n-Play fits: (Road Glide, Street Glide 2010-2013). (Includes mounting hardware.)
LLC-PPL-C4	Perfect Plate Light™ License Plate Frame, Chrome , features running light, brake light, license plate light & Switchback turn signals, 100% Plug-n-Play fits: (FLH & FLT CVO & Screaming Eagle 2009-2013). (Includes mounting hardware.)
LLC-PPL-C5	Perfect Plate Light™ License Plate Frame, Chrome , features running light, brake light, license plate light & Switchback turn signals, 100% Plug-n-Play fits: (Softail 2011-2017 FXS/B and 2012-2017 FLS/S Models ONLY). (Includes mounting hardware.)
LLC-PPL-C6	Perfect Plate Light™ License Plate Frame, Chrome , features running light, brake light, license plate light & Switchback turn signals, 100% Plug-n-Play fits: (Sportster 2014 to Current). (Includes mounting hardware.)
LLC-PPL-C7	Perfect Plate Light™ License Plate Frame, Chrome , features running light, brake light, license plate light & Switchback turn signals, 100% Plug-n-Play fits: (Sportster 2014 to Current). (Includes mounting hardware.)


LLC-KHAL



16-Color LED Accent Lighting Kit, includes qty. (2) 12" strips, (4) 8" strips & (2) 4" strips with flashing, jumping & fading patterns with wireless remote control. (Red, Blue, Pink, Green, Yellow, Light Blue, Orange, Violet, Light Green, Sky Blue, Aqua Blue, Light Violet, Powder Blue, Antique White & Bright White) Installs in minutes and Plug-n-Play!



- (8) individual LED strips with adhesive tape pre-installed.
- Includes (2) 4" strips, (4) 8" strips & (2) 12" strips.
- High-quality, water tight design with ultra-bright LED's.
- LED's produce (16) bright colors for high visibility.
- Remote control fob changes colors & light patterns.
- Easy to install, includes micro-connectors on each strip for simple servicing.



Check out the collection of motorcycle signal lights and components we offer.