



0 0 0

ZOMBIE GAS CAP

7358

THANK YOU FOR CHOOSING KÜRYAKYN!

PROTECT YOURSELF AND OTHERS FROM POSSIBLE INJURY AND PROPERTY DAMAGE OR LOSS. PAY CLOSE ATTENTION TO ALL INSTRUCTIONS, WARNINGS, CAUTIONS, AND NOTICES REGARDING THE INSTALLATION, USE, AND CARE OF THIS PRODUCT.

▲ WARNING

THIS INDICATION ALERTS YOU TO THE FACT THAT IGNORING THE CONTENTS DESCRIBED HEREIN CAN RESULT IN POTENTIAL DEATH OR SERIOUS INJURY.

▲ CAUTION

This indication alerts you to the fact that ignoring the contents described herein can result in minor or moderate potential injury.

NOTICE

This indication alerts you to the fact that ignoring the contents described herein may negatively affect product performance and functionality or damage the product itself or the product to which it is being attached.

MAKE SURE THE FOLLOWING PARTS HAVE BEEN INCLUDED IN THE KIT:

- 1 Zombie Gas Cap
- 1 Installation Instructions

NOTICE

These installation instructions contain important information. Ensure that the end user receives this copy and is aware of its importance for future reference.

- **STEP 1** Read and understand all steps in the instructions before starting the installation. Park the motorcycle on a hard, level surface and turn **IGN OFF.**
- **STEP 2** Remove the existing gas cap.

Refer to **PIC 1**. Make note of the existing gasket on the gas cap.



LIMITED WARRANTY

Küryakyn warrants that any Küryakyn products sold hereunder, shall be free of defects in materials and workmanship for a period of one (1) year from the date of purchase by the consumer excepting the following provisions:

- Küryakyn shall have no obligation in the event the customer is unable to provide a receipt showing the date the customer purchased the product(s).
 - The product must be properly installed, maintained and operated under normal conditions.
 - Küryakyn makes no warranty, expressed or implied, with respect to any gold plated products.
- Küryakyn shall not be liable for any consequential and incidental damages, including labor and paint, resulting from failure of a Küryakyn product, failure to deliver, delay in delivery, delivery in nonconforming condition, or for any breech of contract or duty between Küryakyn and a customer.
- Küryakyn products are often intended for use in specific applications. Küryakyn makes no warranty if a Küryakyn product is used in applications other than intended.
- •Küryakyn electrical products are warranted for one (1) year from the date of purchase by the consumer. L.E.D.'S contained in components of Küryakyn products will be warranted for defects in materials and workmanship for 3 years from the date of purchase where as all other components shall be warranted for one(1) year. This includes, but is not limited to; control modules, wiring, chrome & other components.
- •Küryakyn makes no warranty of any kind in regard to other manufacturer's products distributed by Küryakyn. Küryakyn will pass on all warranties made by the manufacturer and where possible, will expedite the claim on behalf of the customer, but ultimately, responsibility for disposition of the warranty claim lies with the manufacturer.

NOTICE

Avoid damage to the motorcycle. Protect painted surfaces with a soft cloth or blanket.

STEP 3

Refer to **PIC 2 through 5.** Determine the correct gasket for the application. **ONLY** install the appropriate gasket for the application. **DO NOT** double up the gaskets.

Küryakyn

STEP 4

Install the Zombie Gas Cap with the correct gasket. Ensure that the Cap is properly threaded into the bung. Turn the Cap clockwise until it is aligned to your liking. The cap will seal in the bung and then "ratchet" until it is aligned.



SOME MOTORCYCLES HAVE REPLACEMENT GAS TANKS.

ENSURE THAT YOU PAY CLOSE ATTENTION TO THE GASKET THAT IS ON THE CAP YOU ARE REPLACING.


USE THE CORRECT REPLACEMENT GASKET.


FAILURE TO DO SO MAY RESULT IN A FUEL LEAK, CREATING A FIRE HAZARD, CAUSING LOSS OF CONTROL OF THE MOTORCYCLE WHICH COULD RESULT IN SERIOUS INJURY OR DEATH.

NOTICE


Ensure the gas cap is properly tightened BEFORE riding.

Kuryakyn will not provide warranty coverage or be liable for incidental or consequential damages resulting from the use of incorrect gaskets.









PAGE

7

Ride On!

ZOMBIE GAS CAP

INSTALLATION